# Agenda Item 4

# Children and Young Person's Scrutiny Panel – 27<sup>th</sup> April 2021

Page

**Dr Dagmar Zeuner, Director of Public Health** 

Merton Public Health Intelligence

27<sup>th</sup> April 2021

Enquiries: ben.bezuidenhout@merton.gov.uk



# Summary key messages

#### **London overview**

• The current estimated London R value is between **0.8 and 1.1** (As of 16<sup>th</sup> Apr)

### Cases $(15^{th} Apr - 21^{st} Apr)$ :

- 7 day case rate (all ages) **25.2 cases per 100,000** (up from 21.9 previous week).
- There were 54 new COVID cases in Merton.
- New COVID variant: estimated to be responsible for 100% of cases in Merton for week ending 14<sup>th</sup> Apr.

## Deaths:

- There were **2** new registered Merton COVID death for the week ending 9<sup>th</sup> Apr.
- In total Merton has seen 481 deaths due to COVID.

**Testing** ( $13^{th}$  Apr  $- 19^{th}$  Apr / pillar 2 PCR tests only – this excludes Lateral Flow tests):

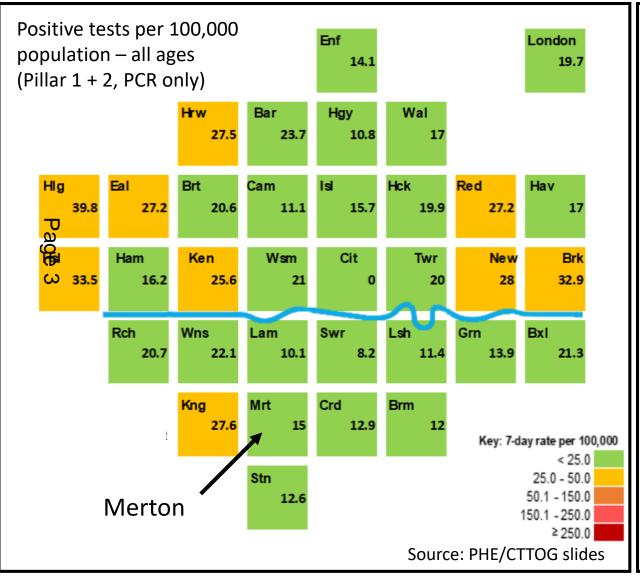
- 7 day testing rate 199.0 daily tests per 100,000 (up from 138.0 previous week)
- 7 day test positivity decreased to 0.6%.

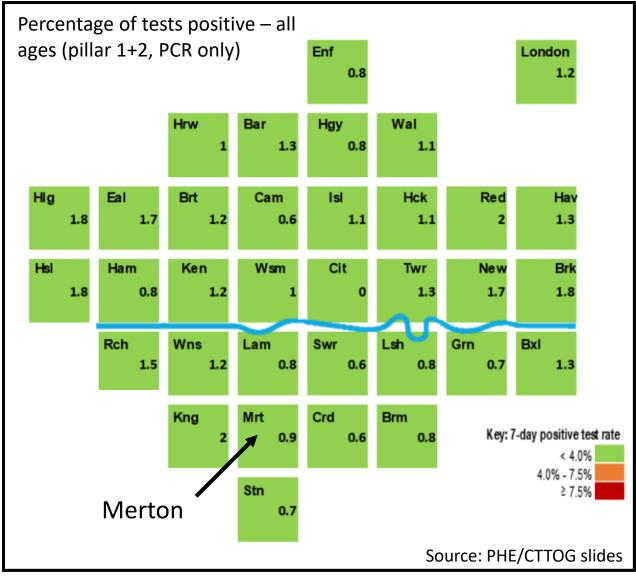
## Positive cases per 100,000 and test positivity across London boroughs

For reporting period 01.04.2021 – 07.04.2021

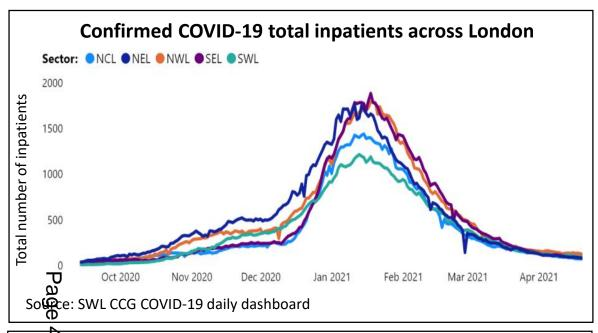
Colour of box illustrates weekly cases per 100,000 for that week

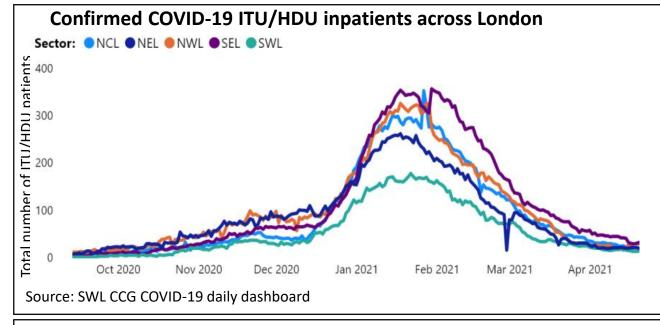
#### UPDATE NOT AVAILABLE

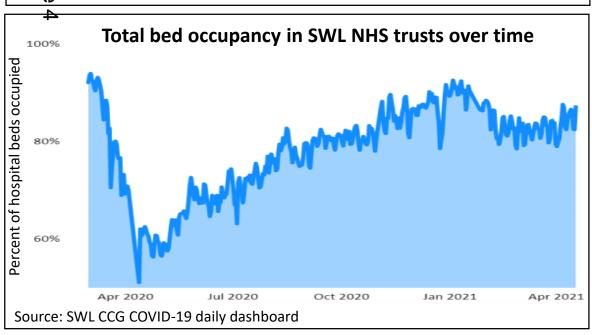


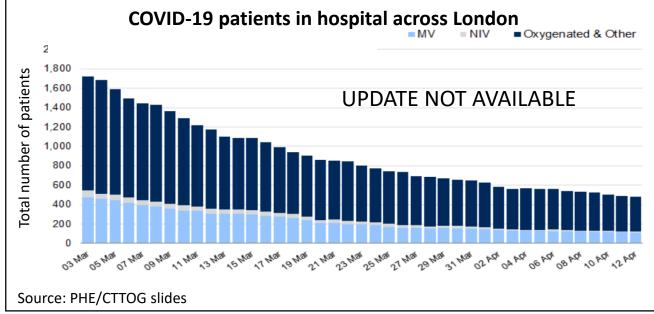


## **COVID-19 and NHS-related indicators for London (all figures are numbers unless stated)**









# Local analysis: COVID-19 cases and testing

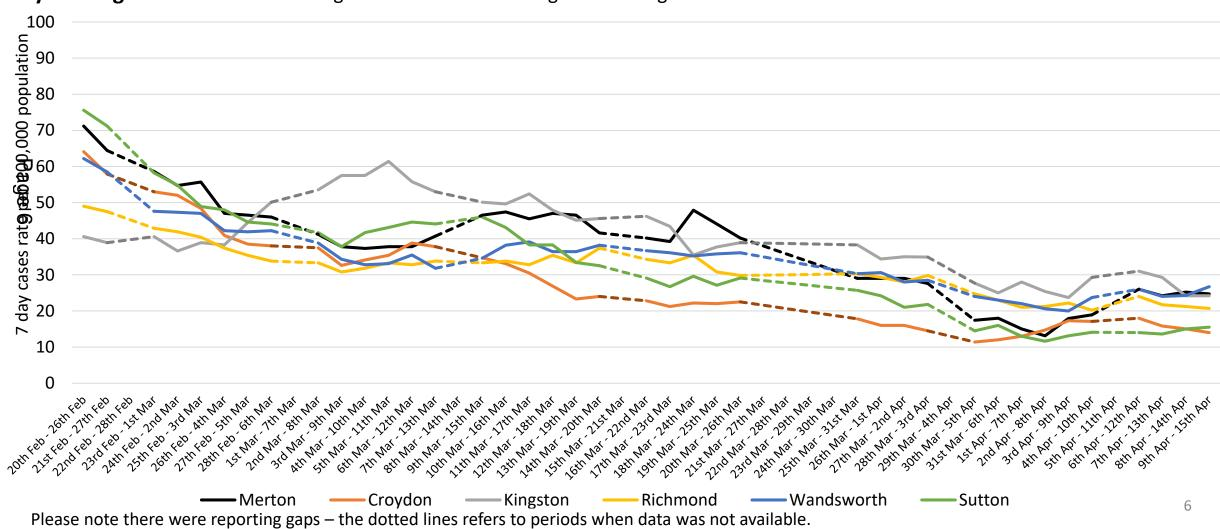
Page 5



# Rolling 7-day rate of confirmed positive cases per 100,000 population in Merton compared to other South West London boroughs (Pillar 1 & 2)

Source: PHE/PHEC Daily Report Reporting frequency: Daily

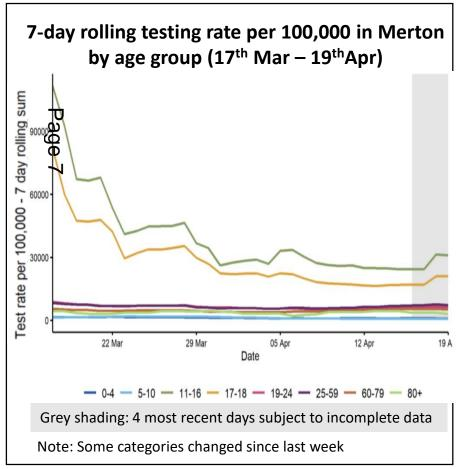
**Key message:** Merton has the 2<sup>nd</sup> highest rate of cases among SWL boroughs

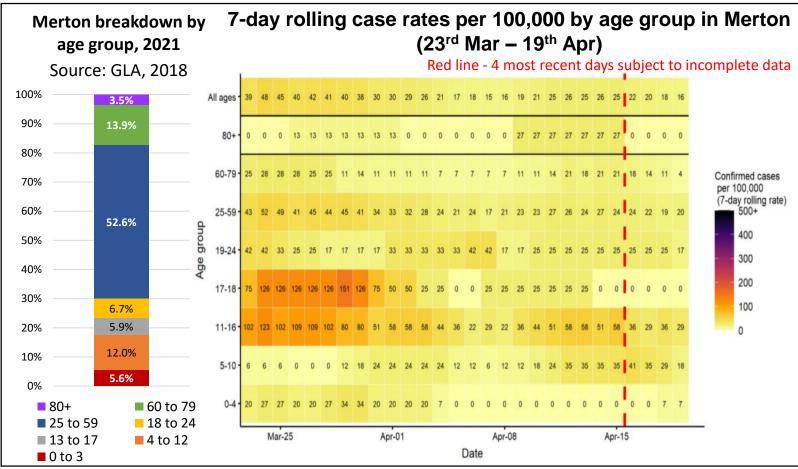


# 7-day rolling COVID-19 cases and testing rates per 100,000 in Merton by age group over time (Pillar 2 PCR only)

#### **Key messages**

- Testing among school age pupils (11-18) have declined in the last few weeks since pupils returned to the class room. There will be close monitoring of this age group and activities around schools in the forthcoming weeks.
- Overall case rates have been low over the past few weeks.
- However, case rates in younger people aged 11-16 are decreasing at a slower rate, but it is important to note these case rates are based on small numbers.

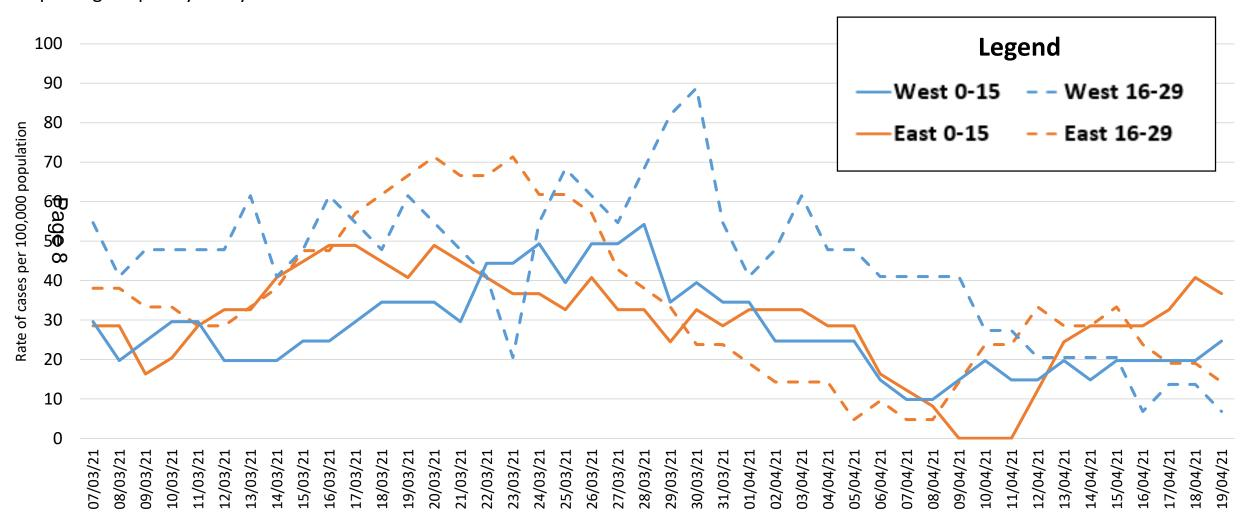




Source: PHE Merton LA report

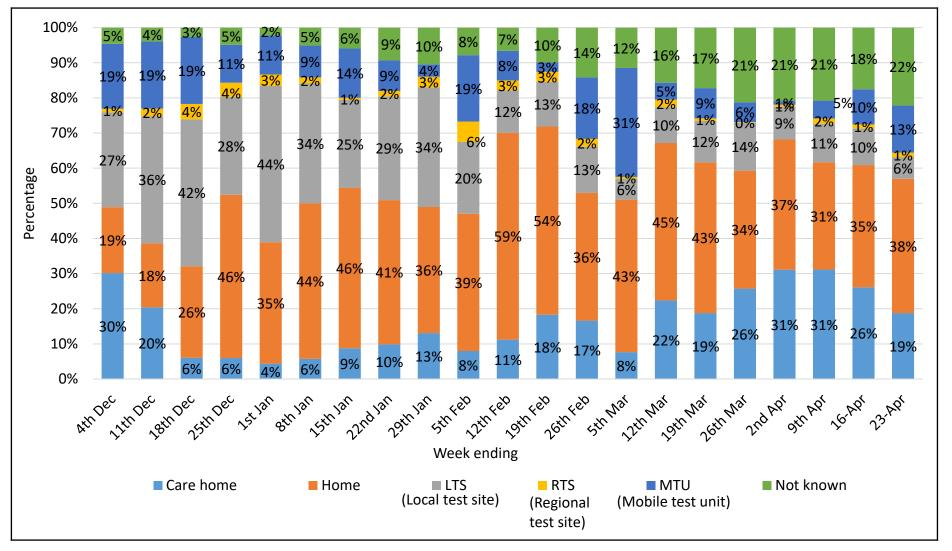
# COVID-19 rate of cases per 100,000 7-day rolling rate among younger age groups in East and West Merton (Pillar 1+2, PCR+LFDs)

Source: PHE/PHEC Daily Report Reporting frequency: Daily



#### **Key Messages:**

- Between 18 -59% of tests in Merton residents are at home.
- This averages out at 39% over the 21 week period.
- MTU's account for the tween 1-31% of all Merton resident tests and wal 2% over the 21 week time period.
- RTS account for 2% of tests during the 21 week time period (n=2,009)

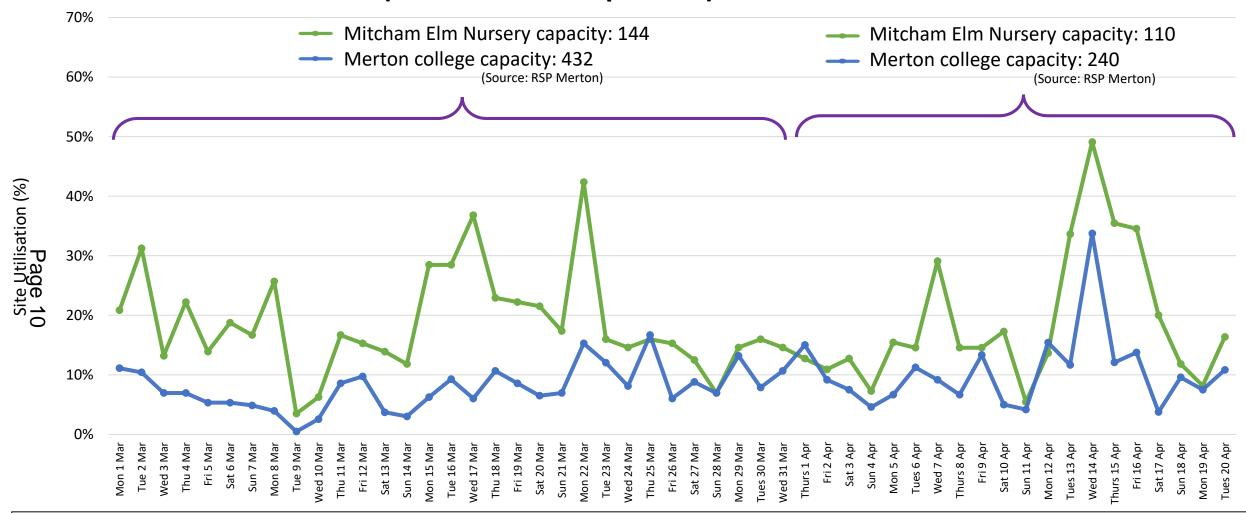


<sup>\*</sup>Data for last few days not fully complete due to delay in reporting

Note: Only includes pillar 2 and PCR tests and is for tests and not persons, so multiple tests will likely exist

Source: PHE Power BI tool

## Covid-19 PCR LTS Utilisation (17th Feb – 20th Apr 2021)

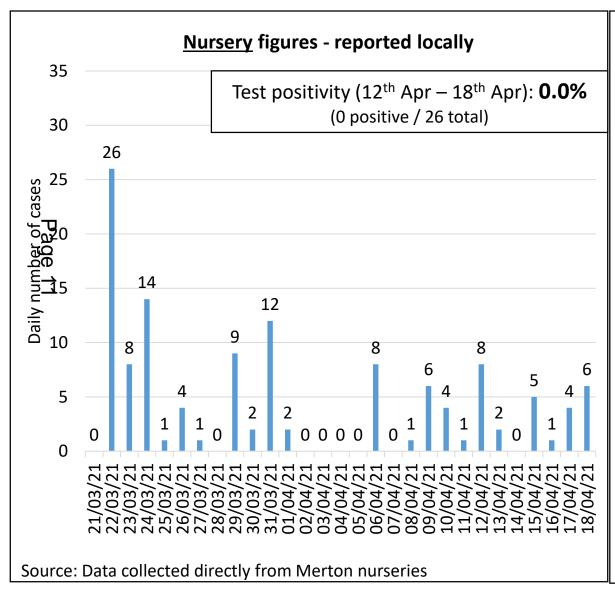


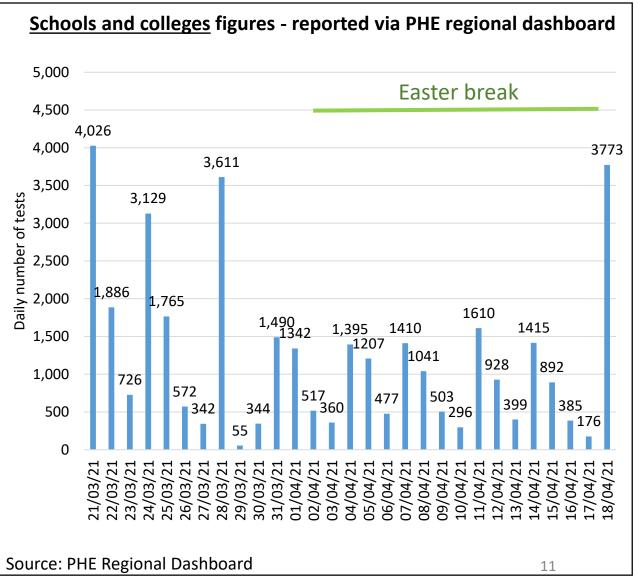
#### **Key Messages:**

- Average test utilisation has dropped across both sites please note capacity was dropped on 1<sup>st</sup> Apr
  - Mitcham Elm Nursery: 78% (Jan) → 36% (Feb) → 19% (Mar/Apr)
  - Merton College: 36% (Jan)  $\rightarrow$  8% (Feb)  $\rightarrow$  8% (Mar)  $\rightarrow$  11% (Apr)

# Daily number of completed LFDs in Merton schools, colleges, and nurseries

Figures reported locally and via PHE regional dashboard





# Merton schools update



## Schools overview and attendance in Merton

## **Key messages**

#### **Update**

- Since 8<sup>th</sup> March all schools (primary, secondary, special schools and nursery classes) are open for all pupils (with the exception of students shielding up to 1<sup>st</sup> April)
- Schools (and school transport) continue to look to their updated risk assessments to ensure that measures are in line with government guidance to mitigate risk
- Systems of control remain in place face coverings expected to no longer be recommended from 17<sup>th</sup> May
- Continued coordination with LCRC for outbreak management
- Since 12th April all parents able to access wraparound and extra-curricular provision
- Holiday and after school clubs now open (with restrictions as per guidance)
- Indoor and outdoor sports competitions now permitted (with restrictions as per guidance)
- Local educational visits now permitted as of 12<sup>th</sup> April, residential visits no earlier than 17<sup>th</sup> May

#### **Attendance figures**

- Pupil attendance since return has been good in the majority of schools.
- The average attendance (from the schools that completed the DfE return)on 20th April was 95.5%.

# **Testing overview in Merton schools**

# Key messages

#### **Secondary schools**

- Schools moved to home testing model (for pupils, following the first 3 onsite tests)
- Schools have retained small onsite ATS as per guidance
- Schools continue to provide pupils and staff with home LFD test kits to test twice weekly
- To Positive LFDs are required to be followed up with a confirmatory PCR test within 2 days
- In line with national guidance, parents of pupils are also encouraged to test twice weekly

## **Primary schools**

- Merton primary schools are providing home LFD test kits for staff to test twice weekly
- Positive LFDs are required to be followed up with a confirmatory PCR test within 2 days
- Pupils in primary schools are not conducting asymptomatic testing as per guidance. Parents of pupils encouraged to access home asymptomatic LFD testing as per national programme